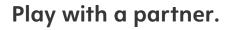
NAME

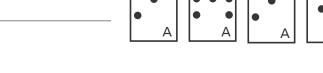
DATE

Double Compare Dots Directions

You need

• A deck of Dot Cards (Set A)





- 1 Each player starts with half the cards, face down.
- **2** Both players turn over their top 2 cards.
- 3 The player with more dots says "Me!" and takes the cards. If both players have the same total, turn over 2 more cards.
- Keep turning over 2 cards. Each time, the player with more dots says "Me!" and takes the cards.
- 5 The game is over when there are no more cards in the deck.

More Ways to Play

- The player with fewer dots says "Me!"
- Play with 3 players.
- *Triple Compare:* Each player turns over their top 3 cards.

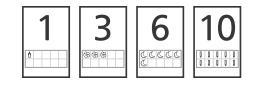
NAME

DATE

Double Compare Directions

You need

 Deck of Primary Number Cards (without Wild Cards)



Play with a partner.

- 1 Each player starts with half the cards, face down.
- **2** Both players turn over their top 2 cards.
- 3 The player with the larger total says "Me!" and takes the cards. If both players have the same total, turn over 2 more cards.
- Keep turning over 2 cards. Each time, the player with the larger total says "Me!" and takes the cards.
- 5 The game is over when there are no more cards in the deck.

More Ways to Play

- The player with the smaller total says "Me!"
- Play with 3 players.
- Play with the Wild Cards. A Wild Card can be any number.
- *Triple Compare:* Each player turns over their top 3 cards.